


eGrants User Guide to Creating an Application

Office of the Governor Public Safety Office (PSO) December 2020



COVER BY THIS GUIDE

- **GETTING STARTED**
- □INTRODUCTION TO EGRANTS
- **CREATE AN APPLICATION**
- **NAVIGATING THROUGH EGRANTS**
- **GRANTS TABS**
- **COMPLETING THE APPLICATION**
- **NEXT STEPS**
- **□CONTACT US**



GETTING STARTED

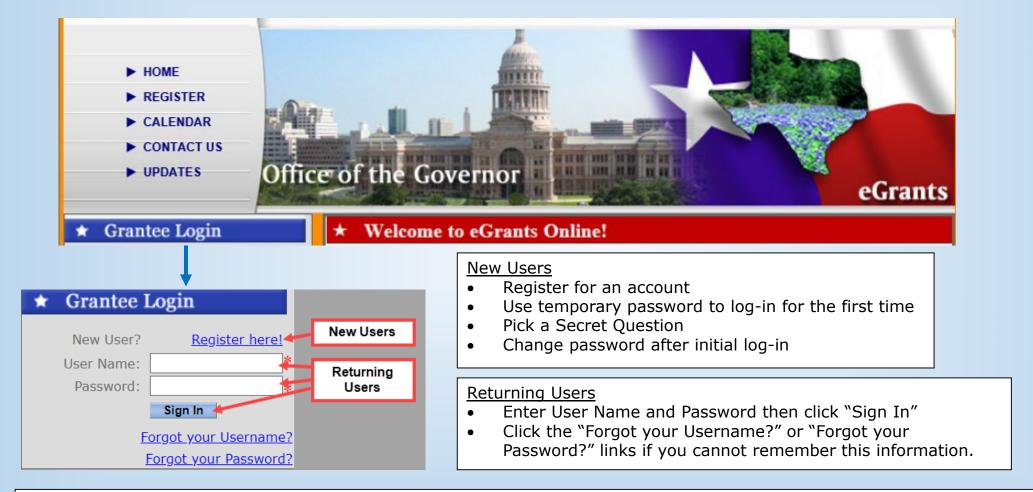
- **1. Funding Announcement.** The funding announcement is an important resource document that provides all eligibility and allowability requirements for each program. Located at: https://egrants.gov.texas.gov/fundopp.aspx
- 2. eGrants Account. Register for an account if you don't already have one.
- **3. SAM.GOV**. Applicants must have an active registration in the federal System for Award Management. Located at: https://www.sam.gov/SAM/
- 4. Tax ID Number. Have your agency's nine-digit Tax ID number assigned by the IRS available.
- **5. Continuation Project.** If applying for continuation funding, make note of your existing seven-digit grant number.
- **6. Grant Officials.** Identify the three individuals that will serve as the Authorized Official, Financial Officer, and Project Director. Individuals may only serve in a single capacity.

Contact the eGrants Help Desk at https://egrants.gov.texas.gov/contactpage.aspx for technical assistance.

Add eGrants@gov.texas.gov as a Safe Sender or Contact in your email program to prevent eGrants emails from being delivered to a junk/spam folder.

Introduction to EGRANTS

eGrants is a web-based application accessible from any internet browser at https://eGrants.gov.texas.gov. All users must register for an account with a valid email address.

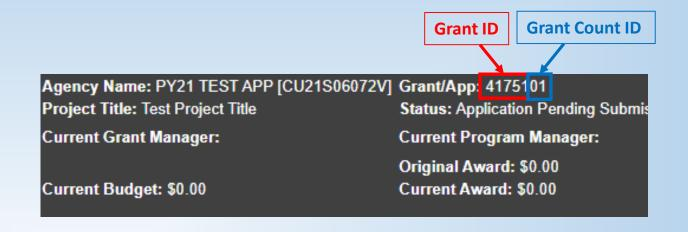


NOTE: Before a user can view a grant or application in the system, the user's account must first be assigned to the grant, using the email address associated with the user's profile.

INTRODUCTION TO EGRANTS

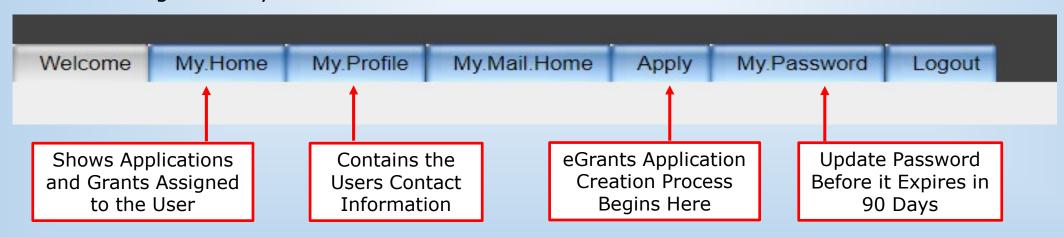
Grant Number

- Seven-digits consisting of a five-digit Grant ID and a two-digit Grant Count ID.
- Grant Count ID of "01" indicates a first year project
- Grant Count ID greater than "01" indicates the project is a continuation of a previously funded project



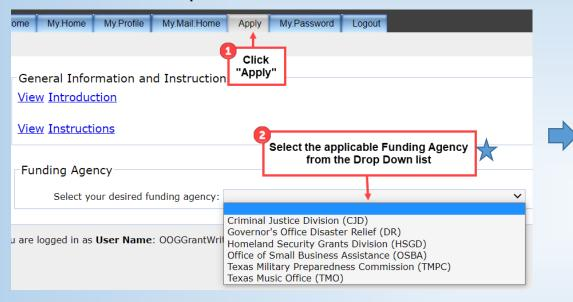
Tabs

eGrants is organized by tabs

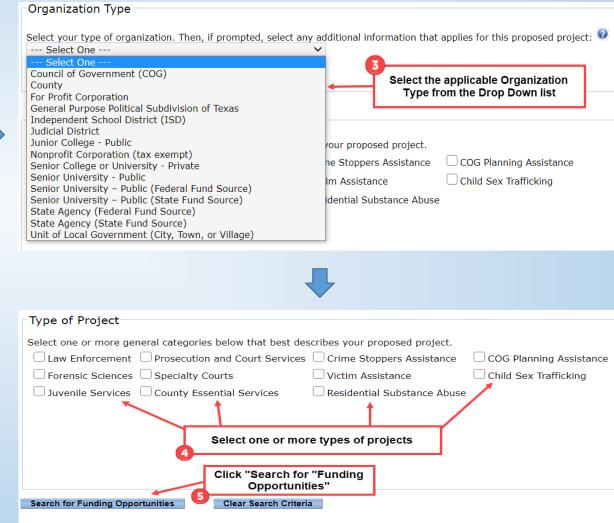


CREATE AN APPLICATION

The Office of the Governor's Public Safety Office (PSO) accepts applications for a wide range of State and Federal grant programs. To search and apply for available funding opportunities in eGrants, please follow these steps below:

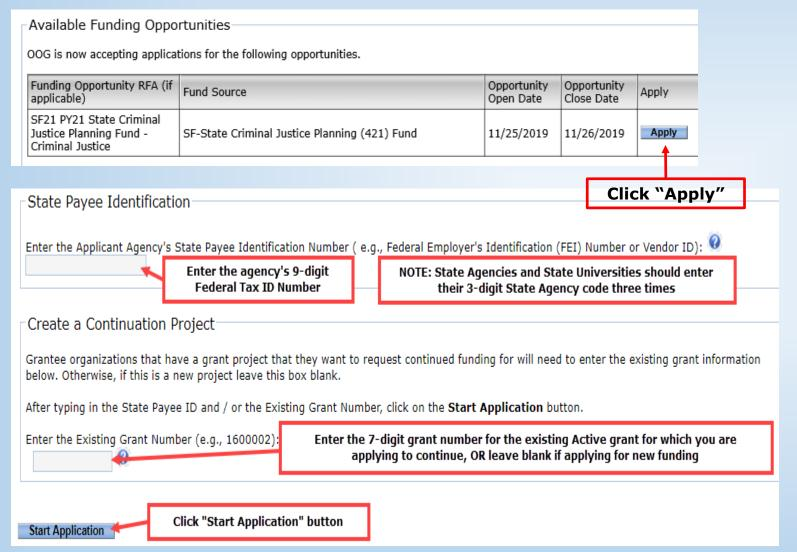


The Funding Agency refers to the PSO division that manages the state or federal fund source. The applicable PSO "Funding Agency" for each funding opportunity is identified on the title page of the Funding Announcement located here: https://egrants.gov.texas.gov/fundopp.aspx



CREATE AN APPLICATION

A list of available grant programs display at the bottom of the page, based on the Funding Agency, Organization Type, and Type of Project selections.

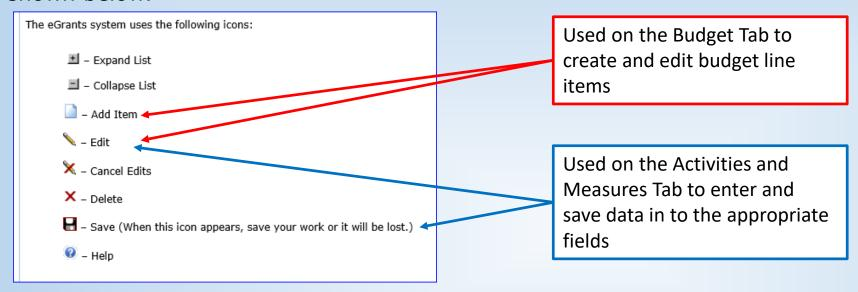


If no grant programs display, click Clear Search Criteria and try different selections on the "Type of Project" categories. Also, review the Funding Announcement to verify the program sought is currently open.



Navigating through egrants

Work can be saved in eGrants using the Save Only / Save and Continue buttons or using the edit icons shown below.



Notes Box (bottom of each tab):

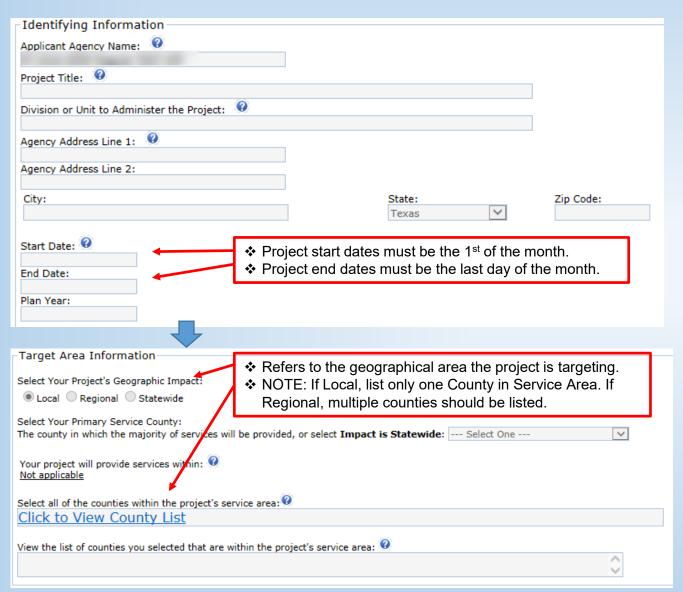
To view all Notes on the grant, go to the Summary/Grant. Issues tab. The Notes feature is used for multiple purposes:

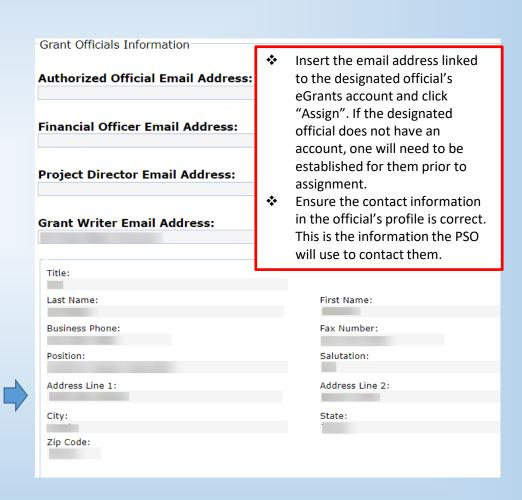
- 1. During application review, the Grant Manager (GM) may use this box to type a question or describe an item needing correction;
- 2. Provide decisions regarding eligibility/allowability of activities or costs;
- 3. Document changes made to entries on the tab; or
- 4. An area for applicant's to respond to inquiries made by the GM.

The eGrants Notes boxes are not the most effective method of communicating with a PSO GM when you are seeking technical assistance or in need of prompt information. GM's do not receive notification when Notes are entered and will not see your note until the next time they open your application. A more effective method for routine communications is to send an email to the GM.

PROFILE/DETAILS TAB







PROFILE/GRANT. VENDOR TAB



Vendor Identifying Information	
Organization Type Select your type of organization. Then, if prompted, select any additional organization information: County applying to provide homeland security services	Auto-filled from information used to search for Funding Opportunities. Verify prepopulated data is correct.
Applicant Agency's State Payee Identification Number (e.g., Federal Employer's Identification (FEI) Nu	mber or Vendor ID):
No Match Data Universal Numbering System (DUNS):	
System for Award Management (SAM) Applicant assures that it is currently registered or will register in the federal System for Award Manage registration procedures can be accessed at https://www.sam.gov/ .	ment (SAM) database. Information about
Is your Agency actively seeking a valid SAM registration?	

Collapse Forms

To receive payments from the Office of the Governor (OOG), download, Documents area at the bottom of the Profile/Grant. Vendor tab.

- o Texas Application for Payee Identification Number Form 08/17/17
- o Texas Direct Deposit Authorization Form Feb '19
- o IRS W-9 Form Oct '18

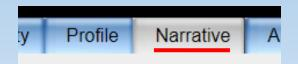
NOTE: Forms will not be accepted in hard copy format.

Blank copies of the banking documents are located in the Forms link at the top of the tab.

Do not upload a copy of a blank check or the State of Texas tax exemption certificate.

Upload Banking Documents	
Complete this section to upload banking documents to this project in eGrants. Choose file type to upload: Direct Deposit Texas Payee ID W9	Select the file type to uploadChoose File from local computer and click "Upload" button
When the Name of the File displays in the box below, click on the Upload button: Choose File No file chosen	Upload

NARRATIVE TAB



Fund Source Information and Requirements

Introduction

The primary purpose of the funding opportunity will be described here.

Program Requirements

Includes a list of requirements specific to the funding opportunity or fund source.

Certifications

Describes rules, laws, guidelines, and other requirements to which the agency must certify for adherence.

NOTE

Applicants must click the "I certify to <u>all</u> the application content & requirements" check box prior to submitting the application.

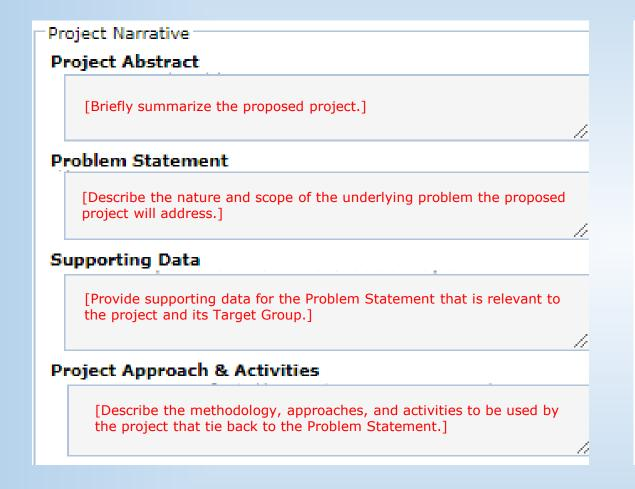
Overall Certification

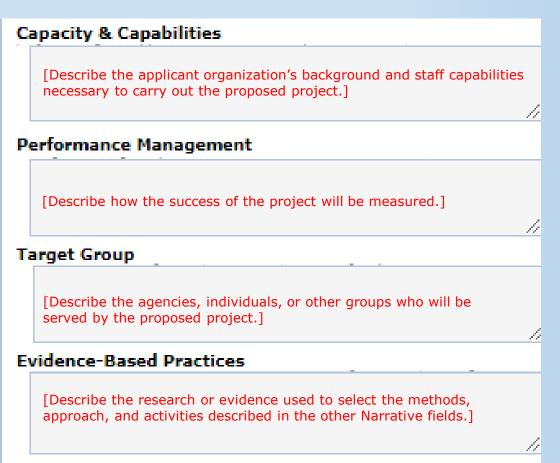
Each applicant agency must certify to the specific requirements detailed above as well as to comply with all requirements within the PSO Funding Announcement, the Guide to Grants, the Grantee Conditions and Responsibilities, any authorizing or applicable state and federal statutes and regulations to be eligible for this program.

 \Box I certify to <u>all</u> of the application content and requirements.

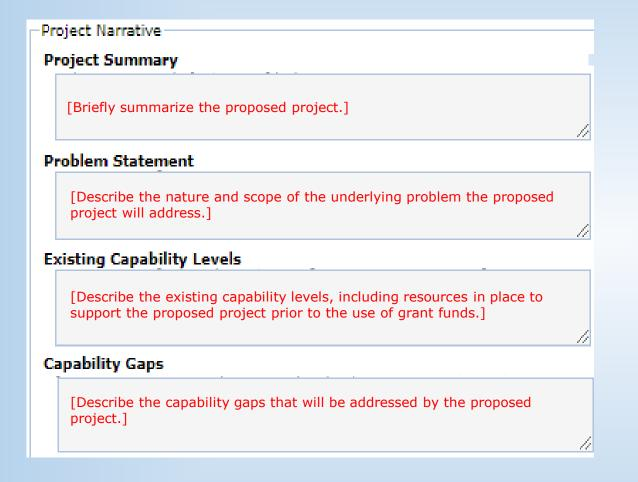


NARRATIVE TAB (CRIMINAL JUSTICE DIVISION)





NARRATIVE TAB (HOMELAND SECURITY GRANTS DIVISION)



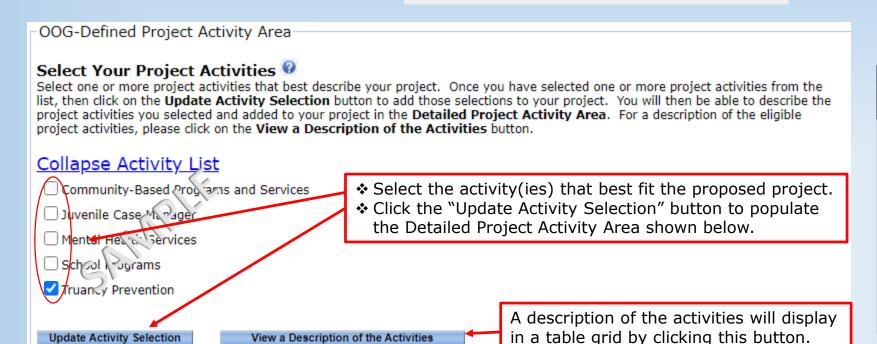


ACTIVITIES TAB

Narrative

Activities

Measures



Homeland Security Grant Program (HSGP) Applicants

Select ONLY ONE (1) project activity.

NOTE: eGrants will allow multiple selections, but HSGP projects must fit into one and only one activity under the "Activity List"

Detailed Project Activity Area

Describe Each Activity @



This section lists all of the items you selected for OOG and grantee-defined project activities.

Click on the 'pencil' icon next to each activity to enter the percentage of time spent on the activity as well as a brief description of how the activity is performed. Click on the 'diskette' icon to save the information entered for each activity.

Activity	Edit	Dedicated Percentage	Description of Activity	Delete
Truancy Prevention	\	0		X

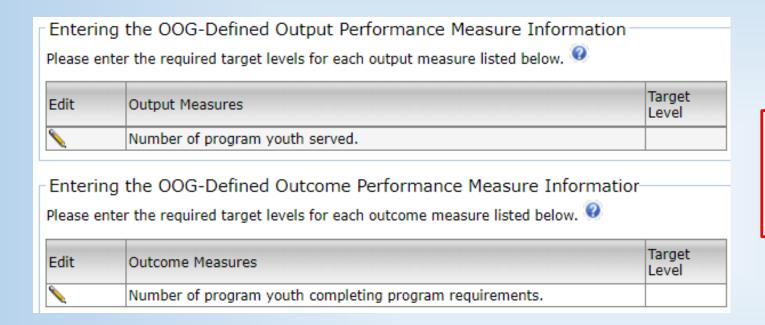
Click the \sqrt{to enter the "Dedicated" Percentage" and "Description of Activity"

Click the H to save the data in those fields.

MEASURES TAB

Activities Measures Budget

The OOG-Defined Output and Outcome Performance Measures are populated based on the activities selected on the Activities tab.

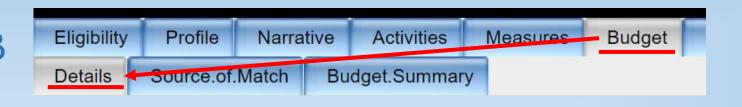


Click the \ to enter the "Target Level" for each OOG-Defined Performance Measure

Click the \blacksquare to save the data in those fields.

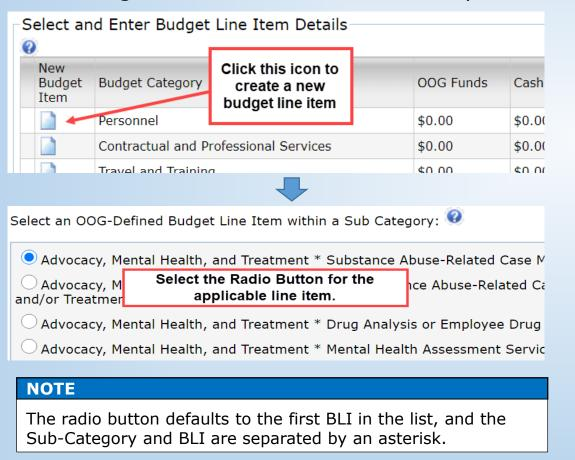
- ❖ If this tab is blank, first check that an Activity was selected on the Activities tab.
- ❖ If an Activity is selected and Measures are still blank, it is possible this funding opportunity does not require measures.
- ❖ If a particular measure does not apply, enter zero (0) for the target number.
- ❖ When determining the appropriate target level consider the requested amount and project period.

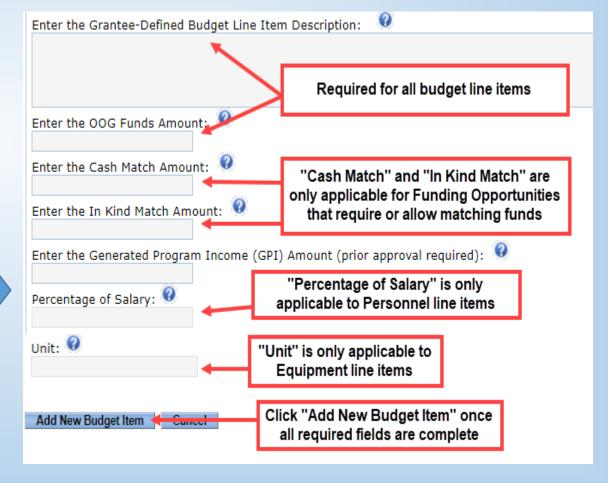
BUDGET/DETAILS TAB



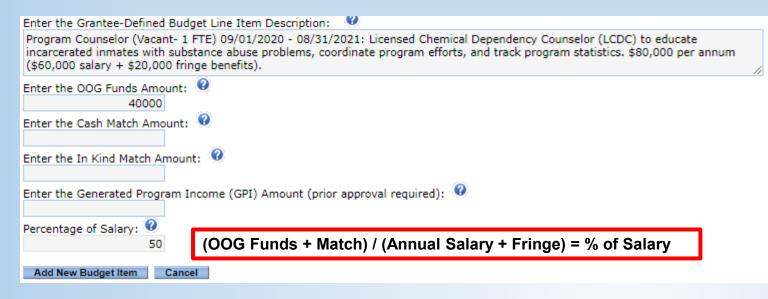
Creating Budget Line Items (BLI)

- The Budget is organized by Budget Category, Budget Sub-Category, and Budget Line Item. Each funding opportunity is preloaded with a list of allowable budget line items.
- Each budget line item is saved individually on this tab.





PERSONNEL - BUDGET/DETAILS TAB



Overtime.

- Overtime must be a separate line-item from salary
- Percentage of salary should be listed as 100%
- Overtime can be grouped by activity with multiple individuals

Positions listed in Personnel must be employees (current/future) of the applicant agency, not contractors or positions within another organization.

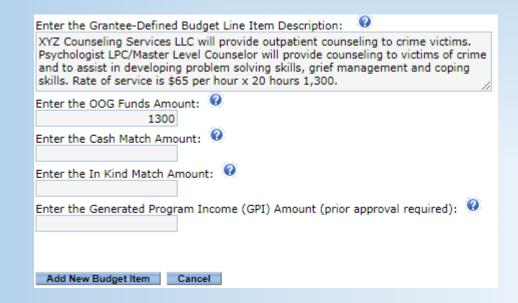
Line Item Descriptions must include:

- Position Title
- Full-time/part-time status
- Time period/date range
- Description of duties or tasks related to the grant
- Unique Identifier (if multiple positions) i.e. #1, #2)

Common Issues

 The description(s) lack detail and/or information that would help the OOG determine if the cost is reasonable or necessary to achieve the proposed project activities.

CONTRACTUAL AND PROFESSIONAL SERVICES - BUDGET/DETAILS TAB



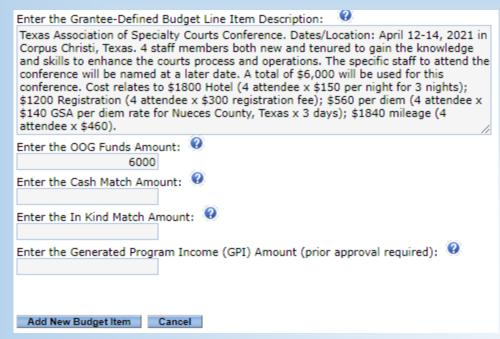
Contractual and Professional Services include services and assistance obtained from other organizations to support the project scope of work.

Line Item Descriptions must include:

- ❖ A detailed description of services in order to link the service being provided to the grant activity.
- ❖ How the payment for services is calculated (NOTE: contract costs should be pro-rated to fit within the grant period).
- Line items must be separated by vendor or contract/service

- Not enough information on the purpose of the contract
- Direct Operating Expenses placed in this area
- Personnel/employees of the Grantee placed in this budget category

TRAVEL AND TRAINING - BUDGET/DETAILS TAB



This category is for travel/training costs for Grantee Agency Personnel only. Costs for non-agency personnel should be placed under operating expenses or contractual, as applicable.

Line Item Descriptions must include:

- Conference name, dates, and/or location of travel (if known)
- Number of personnel traveling
- Other detail to help convey the cost budgeted is reasonable and necessary (i.e. number of days/nights for lodging, per diem, estimated trip cost per person, etc)
- Out-Of-State Travel Justification (if applicable)
- Applicants should use two separate line items for training registration/course fees and mileage/incidental costs

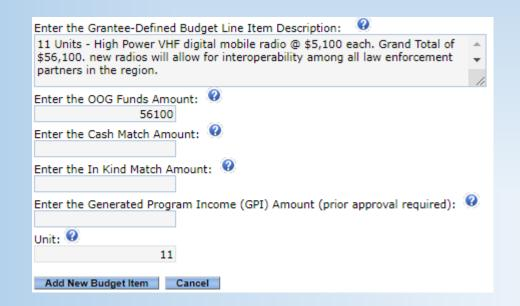
HSGP (HS) and NSGP (NP) Applications ONLY:

When a line item includes any training, a GM will place a special Training Review Condition hold on the item. This hold requires the Applicant to submit a Training Review form and receive approval prior to attending training. (NOTE: Applicants should use two separate line items for registration/course fees and mileage/incidental costs.)

Common Issues

 Line item descriptions do not contain enough information to determine the reasonableness or benefit of the travel/training.

EQUIPMENT — BUDGET/DETAILS TAB



Equipment is tangible personal property having a useful life of more than one year **and** a per-unit acquisition cost that equals or exceeds the lesser of the capitalization level established by the applicant agency, or \$5,000. Items that are considered Controlled Assets (as identified by the Comptroller's Office) and radios must also be listed under Equipment.

Line Item Descriptions must include:

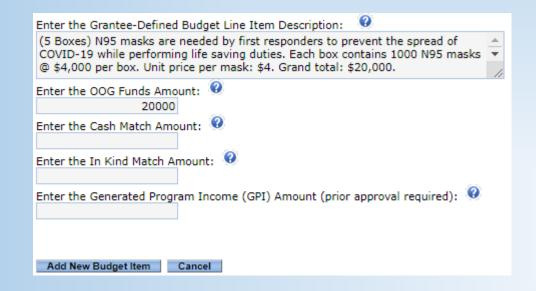
- Detailed equipment description to easily understand what the item is and how it benefits the overall project
- Per Unit Cost

Unit:

❖ The quantity (number of units to be purchased with OOG and Matching Funds) must go in the Unit field of the line item.

- Line item descriptions do not contain the per unit costs.
- The equipment cannot be tied back to the purpose of the project.

SUPPLIES AND DIRECT OPERATING EXPENSES - BUDGET/DETAILS TAB



Supplies are tangible personal property valued less than \$5,000. NOTE: The State of Texas recognizes computing devices that exceed \$499 as Equipment NOT a Supply.

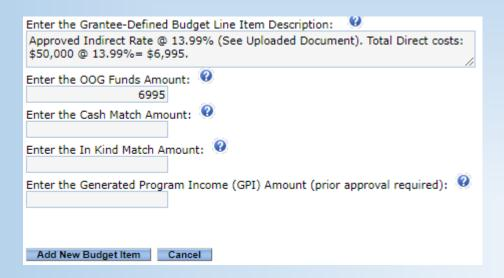
Direct Operating Expenses include other direct costs such as leases for space, rental costs, project supplies, advertising costs for staff vacancies, etc.

Line Item Descriptions must include:

- Detailed description of the supply or direct operating expenses to easily understand what the item is and how it benefits the overall project
- Quantities for items in this budget area should be included in the line item description if applicable or known
- Costs for rent shall include the cost per square foot and the number of square feet used for the project

- Line item descriptions do not contain the quantity or per unit costs.
- The supply item cannot be tied back to the purpose of the project.

INDIRECT COSTS - BUDGET/DETAILS TAB



Indirect costs are costs without a direct link to a single project or activity. These are frequently aggregated into an overhead cost pool and allocated to various activities.

Rate Information:

- ❖ Indirect costs must include the Applicant's indirect rate as established by their cognizant agency for indirect costs.
- ❖ Applicants that have negotiated an Indirect Cost Rate shall upload to the grant record a copy of the letter from the cognizant agency that states the approved rate.

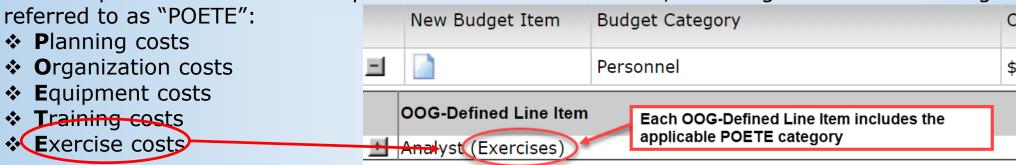
De Minimis

The applicant may elect to charge a De Minimis rate of 10% of modified total direct costs (MTDC). Applicants using the De Minimis rate must confirm that they do not have an approved indirect cost rate **AND** they are NOT a state, local government, or Native American tribe receiving over \$35 million in direct federal funding. More information on how to calculate the De Minimis rate can be found in the PSO's Guide to Grants.

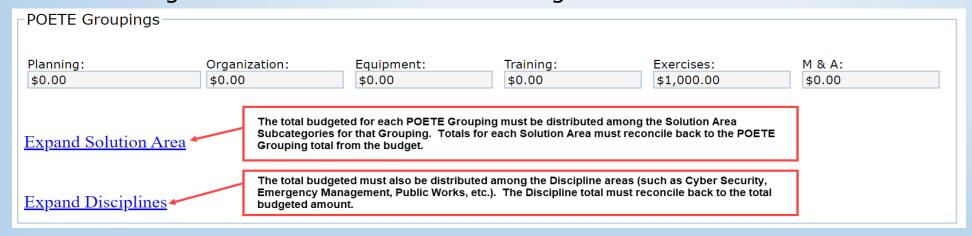
- The approved Indirect Cost Rate letter is not uploaded to eGrants.
- The approved indirect rate is not listed in the line item description.
- The De Mimimis rate is not calculated from the correct MTDC.

POETE GROUPINGS (ONLY APPLICABLE TO HSGP (HS) AND NSGP (NP) FUNDS) - BUDGET/DETAIL TAB

FEMA requires states to track expenditures at a detailed level, including within the following categories

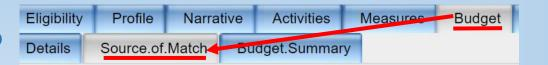


Applicants must also classify budgeted costs within each POETE category to a Solution Area and identify the Disciplines associated with those costs. If an Applicant needs assistance, they are encouraged to contact their Grant Manager.



Contact the assigned GM for assistance with the POETE Groupings.

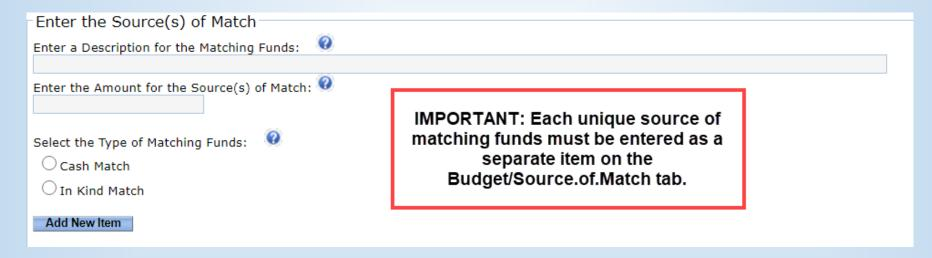
BUDGET/SOURCE.OF.MATCH TAB



If match is included in the budget detail, then the source of that match must be entered on the Source.of.Match tab.

Required Information:

- Description of the Match
- The amount of match for that source
- Whether match is Cash Match or In Kind Match



NOTE

- The amount of Cash and In Kind match must equal the amounts in the Budget Detail.
- Federal funds from other sources CANNOT be used to meet PSO matching funds requirements.

DOCUMENTS TAB

Resolution from Governing Body

Applications from nonprofit corporations, local units of governments, and other political subdivisions must include a <u>resolution</u> that contains the following:

- 1. Authorization by your governing body for the submission of the application to the Public Safety Office (PSO) that clearly identifies the name of the project for which funding is requested;
- 2. A commitment to provide all applicable matching funds:
- 3. A designation of the name and/or title of an authorized official who is given the authority to apply for, accept, reject, alter, or terminate a grant (Note: If a name is provided, you must update the PSO should the official change during the grant period.); and
- 4. A written assurance that, in the event of loss or misuse of grant funds, the governing body will return all funds to PSO.

Upon approval from your agency's governing body, upload the <u>approved</u> resolution to eGrants by clicking on the **Upload Files** sub-tab located in the **Summary** tab.

Can	+	-+ 1	Comp	lianco
COII	ua		COILLD	папсе

/ill PSO grant funds be used to support any contracts for professional services?	If the budget includes Contractual
elect the appropriate response:	costs, the applicant must select "Yes
○ Yes	and describe the contract monitoring process. Otherwise, select "No".
○ No	process: canonines, concert ite :

For applicant agencies that selected **Yes** above, describe how you will monitor the activities of the sub-contractor(s) for compliance with the contract provisions (including equipment purchases), deliverables, and all applicable statutes, rules, regulations, and guidelines governing this project.

Enter a description for monitoring contract compliance:

Lobbying

For applicant agencies requesting grant funds in excess of \$100,000, have any federally appropriated funds been paid or will be paid to any person for influencing or attempting to influence an officer or employee of any agency, a member of Congress, an officer or employee of Congress, or an employee of a member of Congress in connection with the awarding of any federal contract, the making of any federal loan, the entering into of any cooperative agreement, and the extension, continuation, renewal, amendment, or modification of any federal contract, grant loan, or cooperative agreement?

Select tile appropriate re	esponse.
○ Yes	
O res	
○ No	If this requirement does not apply select "N/A" for both questions.
0	

For applicant agencies that selected either **No** or **N/A** above, have any non-federal funds been paid or will be paid to any person for influencing or attempting to influence an officer or employee of any agency, a member of Congress, an officer or employee of Congress in connection with this federal contract, loan, or cooperative agreement?

Select the appropriate response:	
○Yes	
○No	
○ N/A	

ctivities Measures Budget <u>Documents</u>

Fiscal Year

Provide the begin and end date for the applicant agency's fiscal year (e.g., 09/01/20xx to 08/31/20xx).

Enter the Begin Date [mm/dd/yyyy]:

Enter the End Date [mm/dd/yyyy]:

IMPORTANT: The is the applicant agency's annual accounting cycle, NOT the project's start and end dates.

Sources of Financial Support

Each applicant must provide the amount of grant funds expended during the most recently completed fiscal year for the following sources:

Enter the amount (in Whole Dollars \$) of Federal Grant Funds expended:



Enter the amount (in Whole Dollars \$) of State Grant Funds expended:

Enter the total amounts of grant funding expended by (not awarded to) the applicant agency at the close the last FY.

Single Audit

Applicants who expend less than \$750,000 in federal grant funding or less than \$750,000 in state grant funding are exempt from the Single Audit Act and cannot charge audit costs to a PSO grant. However, PSO may require a limited scope audit as defined in 2 CFR Part 200, Subpart F - Audit Requirements.

Has the applicant agency expended federal grant funding of \$750,000 or more, or state grant funding of \$750,000 or more during the most recently completed fiscal year?

Applicants meeting \$750,000 threshold must submit their Single Audit Report

Select the appropriate response:

to the Federal Audit Clearinghouse.

○Yes

Applicants not meeting threshold must submit a Single Audit Exemption form to the OOG's Office of Compliance and Monitoring (OCM).

Applicant agencies that selected **Yes** above, provide the date of your organization's last annual single audit, performed by an independent auditor in accordance with the State of Texas Single Audit Circular; or CFR Part 200, Subpart F - Audit Requirements.

Enter the date of your last annual single audit:



Equal Employment Opportunity Plan

Compliance

EEOP certification information must be submitted to the Office of Civil Rights, Office of Justice Programs through their on-line <u>EEOP Reporting Tool</u> within 120 days of the grant award date. For more information and guidance on how to complete and submit the federal EEOP certification information, please visit the US Department of Justice, Office of Justice Programs website at https://ojp.gov/about/ocr/eeop.htm.

IMPORTANT: The EEOP requirements are

only applicable to US Department of

Justice (USDOJ) federal funds.

Type I Entity

Defined as an applicant that meets one or more of the following criteria:

- · has less than 50 employees;
- is a non-profit organization;
- is a medical institution;
- · is an Indian tribe;
- · is an educational institution, or
- . is receiving a single award of less than \$25,000.

Requirements

- The applicant agency is exempt from the requirement to prepare an EEOP because it is a Type I Entity as defined above, pursuant to 28 CFR 42, subpart E;
- the applicant will comply with applicable federal civil rights laws that prohibit discrimination in employment and in the delivery of services; and
- the applicant must submit EEOP Certification information the Office for Civil Rights (OCR) to claim the exemption from developing an EEOP.

Type II Entity

Defined as an applicant that meets the following criteria:

- has 50 or more employees, and
- is receiving a single award of \$25,000 or more, but less than \$500,000.

Requirement

- The applicant agency is required to formulate an EEOP in accordance with 28 CFR 42.301, subpart E;
- the EEOP is required to be formulated and signed into effect within the past two years by the proper authority;
- the EEOP is available for review by the public and employees or for review or audit by officials of OOG, OOG's designee, or the Office of Civil Rights, Office of Justice Programs, U.S. Department of Justice, as required by relevant laws and regulations;
- the applicant will comply with applicable federal civil rights laws that prohibit discrimination in employment and in the delivery of services:
- the applicant must submit EEOP information to the Office for Civil Rights (OCR) to claim the exemption from submitting an EEOP to OCR;
 and
- the EEOP is required to be on file with the applicant agency.

Enter the name (of the person	responsible for	r the EEOP	and the a	address of	the office	where the E	EOP is filed:

Type III Entity

Defined as an applicant that is NOT a Type I or Type II Entity.

Requirements

- The EEOP is required to be formulated and signed into effect within the past two years by the proper authority;
- the EEOP has been submitted to the Office of Civil Rights (OCR), Office of Justice Programs, U.S. Department of Justice and has been
 approved by the OCR, or it will be submitted to the OCR for approval upon award of the grant, as required by relevant laws and
 regulations; and
- the applicant will comply with applicable federal civil rights laws that prohibit discrimination in employment and in the delivery of services; and
- the applicant must submit EEOP information to the Office for Civil Rights (OCR).

Certification

Based on the definitions and requirements above, the applicant agency certifies to the following entity type:

0	Туре	I	Entity
0	Type	П	Entity

O Type III Entity

Applicants must select the radio button applicable to their entity type and complete either section A, B, or C of the USDOJ Certification Form.

DOCUMENTS TAB

Debarment

Each applicant agency will certify that it and its principals (as defined in 2 CFR Part 180.995):

- Are not presently debarred, suspended, proposed for debarment, declared ineligible, sentenced to a denial of Federal benefits by a State or Federal Court, or voluntarily excluded from participation in this transaction by any federal department or agency;
- Have not within a three-year period preceding this application been convicted of or had a civil judgment rendered against them for
 commission of fraud or a criminal offense in connection with obtaining, attempting to obtain, or performing a public (federal, state, or
 local) transaction or contract under a public transaction; violation of federal or state antitrust statutes or commission of embezzlement,
 theft, forgery, bribery, falsification or destruction of records, making false statements, or receiving stolen property; or
- Are not presently indicted for or otherwise criminally or civilly charged by a governmental entity (federal, state, or local) with
 commission of any of the offenses enumerated in the above bullet; and have not within a three-year period preceding this application had
 one or more public transactions (federal, state, or local) terminated for cause or default.

one or more public transactions (federal, state, or local) termin	ated for cause or default.
Select the appropriate response:	
○ I Certify	
O Unable to Certify	
If you selected Unable to Certify above, please provide an ex	planation as to why the applicant agency cannot certify the statements.
FFATA Certification	IMPORTANT: The FFATA Certification is ONLY applicable to projects supported with federal funds.
compensation of each of the five most highly compensated office	(A) requires Prime Recipients (CJD) to report the names and total cers (a.k.a. positions) of each sub recipient organization for the most grant is awarded if the subrecipient answers YES to the FIRST statemen
	sub recipient receive: (1) 80 percent or more of its annual gross revenue subgrants) and cooperative agreements; AND (2) \$25,000,000 or more in s), loans, grants (and subgrants) and cooperative agreements?
Select the appropriate response:	
○Yes	
○ No	
	ation of the senior executives through periodic reports filed under Sectior C. 78m(a), 78o(d)) or Section 6104 of the Internal Revenue Code of 198
Select the appropriate response:	
○Yes	
○ No	
amount of each of the five most highly compensated officers (a	ECOND statement, please provide the name and total compensation a.k.a. positions) within your agency for the current calendar year. If you ovide the name and compensation amounts. NOTE: "Total compensation'

means the complete pay package of each of the sub recipient's compensated officers, including all forms of money, benefits, services, and

in-kind payments (see SEC Regulations: 17 CCR 229.402)

EGRANTS USER GUIDE TO CREATING AN APPLICATION - DECEMBER 2020

Conditions of funding represent outstanding items identified during the application review or a reminder of actions to be taken once the grant is awarded.

Current Condition(s) of Funding	Date Created	Date Met	Hold Funds-Project Level	Hold Funds-Line Item Level
Other Condition of Funding. Other Condition for Testing	11/19/2020 11:44:36 AM		Z	

When the condition is met the Date Met field will show the date the condition was cleared.

Agency Name: Test Agency Name

Project Title: Test Project Title

Current Grant Manager: Angie Martin

Current Budget: \$1.00

Grant/App: 4175101

Status: Application Pending Submission [FUND HOLD]

Current Program Manager: Angie Martin

Original Award: \$0.00

Current Award: \$0.00

The project "Status" will be appended to show [FUND HOLD], [BLI HOLD], or [VENDOR HOLD] when a hold is place on the project.

NOTE

A [VENDOR HOLD] indicates there is a compliance or other outstanding issue on an existing Active grant. While on Vendor Hold, all activity on active grants and pending applications with an agency are suspended in eGrants until the issue is resolved.

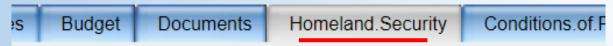
Purpose Specific Tabs

Purpose Specific tabs will appear as required by the grant program and/or organization type.

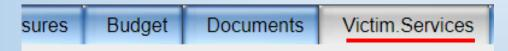
Fiscal.Capability Tab - Required for Non-Profit Organizations ONLY

Budget Documents Conditions.of.Funding Fiscal.Capability Submit.Appl

Homeland.Security Tab – Required for federal HSGP (HS) and NSGP (NP) projects ONLY

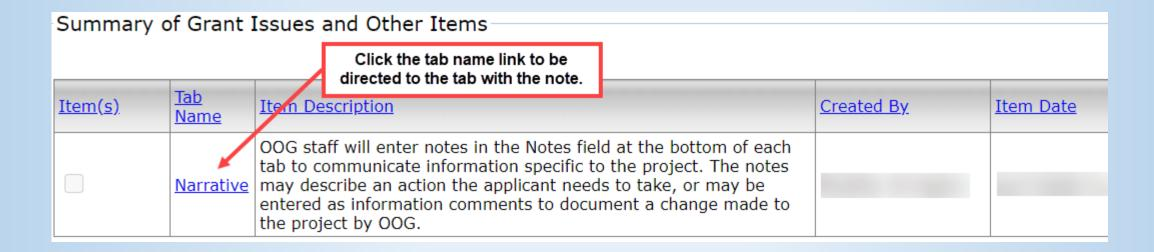


Victim.Services Tab – Required for VOCA (VA), VAWA (WF), SASP (KF) and other Victim Service programs ONLY



SUMMARY/GRANT.ISSUES TAB

This tab contains a list of all Notes in the project and shows the tab name and date the note was entered.

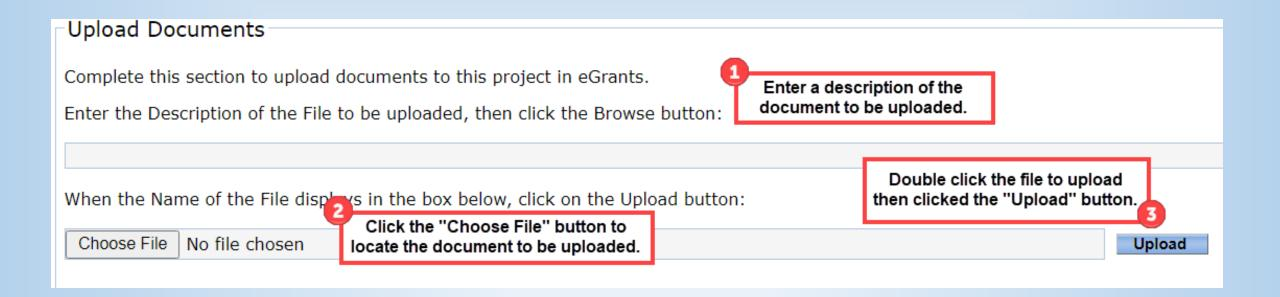


NOTE

Reminder: Notes are only viewable when logged in to a specific application or grant; therefore, questions requiring a prompt response should be directed to the assigned GM by email or phone.

UPLOAD.FILES TAB

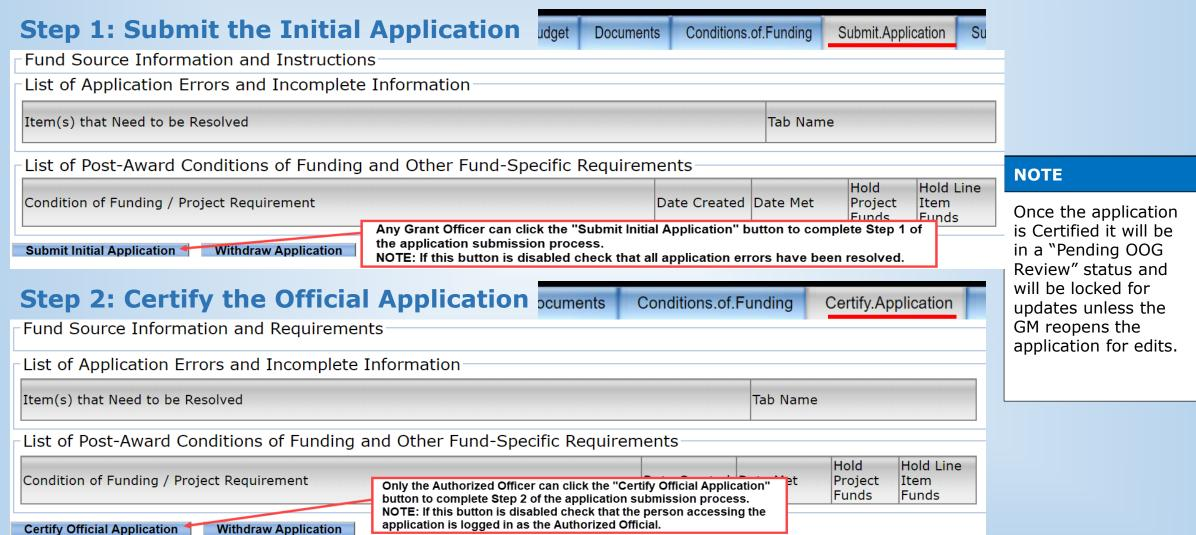
ns.of.Funding Submit.Application Summary Upload.Files



Do NOT upload banking documents on this tab.

COMPLETING THE APPLICATION

Submitting an application in eGrants is a TWO-STEP process. Both steps must be taken in eGrants prior to the deadline for your application to be considered for funding.



NEXT STEPS

The application creation and submission is now complete.

OOG Application Review

- ❖ The Grant Manager performs an initial review of your application and may either move the application forward to the next review step or return the application to you in eGrants for corrections. The correction part of the Review process is known as the PRR Preliminary Review Report. Please respond to the PRR in a timely manner.
- ❖ The Office of the Governor will make final funding decisions after considering overall funds availability, State government priorities and strategies, cost effectiveness of the project, and other factors.
- Once funding decisions are made, the applicant will receive either an award or an unfunded notice.

Helpful Links/Hints

- ❖ Information about funding opportunities is available at https://egrants.gov.texas.gov/fundopp.aspx
- PSO contact information and a contact us form is available at https://egrants.gov.texas.gov/contactpage.aspx
- ❖ Add <u>eGrants@gov.texas.gov</u> as a Safe Sender or Contact in your email program to prevent eGrants notification emails from being delivered to a junk/spam folder.

CONTACT US

eGrants Help Desk

1. Go to: https://egrants.gov.texas.gov/contactpage.aspx.

2. Phone: 512-463-1919

3. Email: eGrants@gov.texas.gov

Assigned Grant Manager

- From the My. Home tab click on the name-link to general an email to the GM.
- If an email is not automatically generated, right click on the link, copy, then paste the email address into your email program.

